# Online Workshop Open up relevant questions with the method of LEGO® Serious Play®







Agenda

A quick check in

LSP in theory and practice

Questions / Answers / Feedback



#### Build a duck



Build a duck in 30 seconds and then show it to the rest of the group

#### Check in

# Chosen industry sector

# Experience with LSP

# My duck is the best in the world because...

# The Method LEGO® Serious Play®



# What is special about the LEGO ®Serious Play®method?

The method is very visual, communicative, kinesthetic, co-creative and democratic.

... and quite "sporty"!




### Thinking with your hands

Hand-brain coordination enhances problem understanding

The method uses metaphors and interpretations

Low threshold for newbees, because it's fun!

It's about ideas and exchange, instead of opinions



Sensory Homunculus (www.turmdersinne.de)

New ways of thinking and seeing things ... which otherwise remain

closed

### The LEGO® Serious Play® Etiquette

The LSP facilitator aks questions or gives tasks, defines the time frame and guides through the process.

The LEGO® model represents the answer to the question or task.

Think with your hands. Trust your hands.

Use your eyes and your ears to listen.

Share the story your model tells.

There are no wrong answers.

Everyone builds, everyone shares.

... have fun!

#### LSP practice section

## Warm-Up #1 TECHNICAL SKILLS

Task > Building > Share > Reflect

Warm-Up #1 | TECHNICAL SKILLS

Task 1:

Build a tower

Integrate yourself in your model

#### Possible applications for LSP

Idea generation

Goal development

Storybuilding & Storytelling

Teambuilding

Strategy development

Process design

Change Management

Development scenarios

Stakeholder analyses

Impact systems

Materiality analyses

Field of action analyses

...

#### Basic LSP construction phases

Individual models construction phase 1

Coaching / Values and action / Idea development

Team models construction phase 2

Team building / Vision development / (Product) Innovation


Systemic models construction phase 3

Strategy / Scenarios

Task > Building > Share > Reflect

#### LSP in action ...


















### LSP Kits









Illustrations: LEGO \*Group



# LSP practical part

Warm-Up #2 METAPHORS

Task > Building > Share > Reflect

Warm-Up #2 | METAPHORS

Task 2:

Connect 5 of your LEGO® bricks in a completely random and meaningless way in 30 seconds

1 minute sharing per participant

# Imagine your model from the 5 Stones is a description for ...



...what's that?

# LSP in practice 1

Warm-Up #3 STORYTELLING

Task > Building > Share > Reflect

Warm-Up #3 | STORYTELLING

Task 3:

Build a model that shows the vacation of your dreams.



#### Task 5:

Think about the industry sector you have chosen.

Build a model that shows your

UNsustainable Utopia of your chosen industry
in 2030.

Task 5:

Build a model that shows the sustainable Utopia of your chosen industry in 2030.

# Feedback

#### Experience

How did I experience LSP?
What insights do I take
with me?

#### Benefit

How can LSP be useful for companies/organizations?



#### Surprise

What surprised me in a positive way?

#### Learning fun

What did I particularly enjoy doing? What made me want to do more?

# Many thanks!











LEGO "and LEGO "Serious Play" are registered trademarks of the LEGO Group.

All information provided by "@ Barsakidis" is not authorized, sponsored or approved by the LEGO Group. LEGO °, the LEGO °logo, the configurations of the brick, the studs and the minifigure °are trademarks of the LEGO Group.

The "@ Barsakidis" information materials use the LEGO "Serious Play" trademark guidelines at the time of the original issue:

www.lego.com/en-us/seriousplay/trademark-guidelines